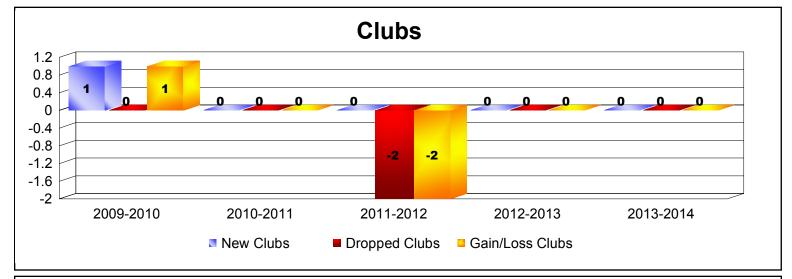
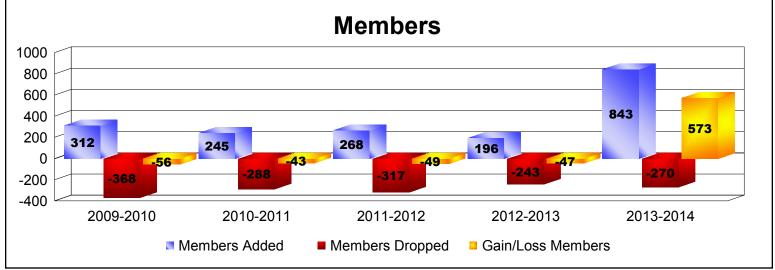
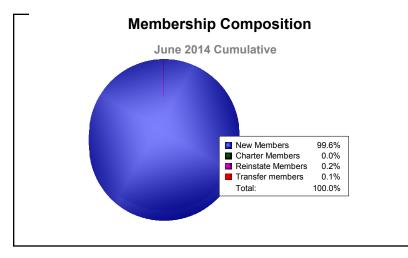
District 334 C

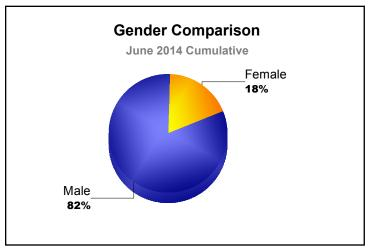
As of June 2014 Cumulative

Year	New Clubs	Dropped Clubs	Gain/ Loss Clubs	New Members	Charter Members	Reinstate Members	Transfer Members	Total Member Added	Total Members Dropped	Gain/ Loss Members
2009-2010	1	0	1	260	37	3	12	312	-368	-56
2010-2011	0	0	0	240	0	3	2	245	-288	-43
2011-2012	0	-2	-2	264	0	1	3	268	-317	-49
2012-2013	0	0	0	189	0	1	6	196	-243	-47
2013-2014	0	0	0	840	0	2	1	843	-270	573
Average	0	0	0	359	7	2	5	373	-297	76









MBR0065 Page 1 of 1 9/2/2014 12:30:42PM